SPEECH EMOTION BASED RECOGNITION SYSTEM

A Major Project Report submitted in partial fulfilment of the Bachelor of Technology degree requirement.in

Computer Science and Engineering

By

SALONI SINGH (181246)

UNDER THE SUPERVISION OF

DR. SURJEET SINGH



Department of Computer Science & Engineering and Information

Technology

Jaypee University of Information Technology, Waknaghat, 173234, Himachal Pradesh, IND

Certificate

Candidate's Declaration

I hereby declare that the work presented in this report entitled "SPEECH EMOTION BASED RECGOGNITION SYSTEM" in partial fulfillment of the requirements for the award of the degree of Bachelor of Technology in Computer Science and Engineering/Information Technology submitted in the department of ComputerScience & amp; Engineering and Information Technology, Jaypee University ofInformation Technology Waknaghat is an authentic record of my own work carried out over a period from August 2021 to December 2021 under the supervision of Dr. Surjeet Singh Assistant Professor(SG) Department of Computer Science and Engineering.

The matter embodied in the report has not been submitted for the award of any other degree or diploma.

SALONI SINGH Saloni Singh (181246)

This is to certify that the above statement made by the candidate is true to the bestof my knowledge.

(SupervisorSignature)
Dr. Surjeet Singh
Assistant
Professor(SG)
Computer Science
andEngineering
Dated:

AKCNOWLEDGEMENT

To begin, I want to express my heartfelt gratitude to almighty God for His heavenly grace, which has enabled us to successfully complete the project work.

Supervisor Dr. SURJEET SINGH, Assistant Professor (SG), Department of CSE Jaypee University of Information Technology, Waknaghat, deserves my deepest gratitude. His never-ending patience, intellectual direction, constant encouragement, constant and energetic supervision, constructive criticism, helpful suggestions, and reading numerous poor versions and revising them at every level allowed this project to be completed.

I'd like to thank Dr. SURJEET SINGH, Department of CSE, for his invaluable assistance in completing my project.I'd also like to express my gratitude to everyone who has assisted me in makingthis project a success, whether directly or indirectly. In this unique situation, I'dwant to express my gratitude to the different staff members, both teaching and non-teaching, who have provided me with valuable assistance and assisted my project. Finally, I must express my gratitude for my parents' unwavering support and patience.

Saloni Singh

ABSTRACT

The emotions from signals of speech have been recognized by the tricky module in CAS (Computer Aided Services). For extraction of emotions from the signals, we will be using several schemes, comprising of classification and speech analysis methods.

The project proposes a model in which the algorithm of Machine Learning is used to detect the various emotions of the individual on the basis of his pitch, tone and frequency of voice. This manuscript summaries methodologies & analyses some recent literature in which prevalent models for emotion recognition based on speech have been applied. Talking about the system it will consist of voice activity detection, speech segmentation, feature extraction and the emotion frequency to be statistically analyzed.

Four categories of experiments were conducted using pre-recorded datasets as well as realtime recording. The five different emotions are namely happy, disgust, sad, fear and anger.

Table of Content

Sr. No.	Particulars	Page			
	Certificate Declaration Acknowledgement Abstract	I II III			
			1	Introduction of Major Project	2-5
			1.1	Introduction	2-3
1.2	Objectives of Project	4			
1.3	Technical Requirements	5-6			
1.4	Problem Statement	7-8			
2	Literature Survey	6-11			
2.1	Research on Existing Approaches and Recent Researches	6-7			
2.2	Softwares and websites	8			
2.3	Objective of Major Project	10			
2.4	Use Case Diagram of Major Project	11			
3	System Development/ Implementation	12-43			
3.1	Dataset Used in Major Project	12			
3.2	Algorithm	15-43			
4	Performance Analysis	44-50			
4.1	Project Outcome	50			
5	Conclusion	51-52			
5.1	Conclusion	56			
5.2	Application	57			
5.3	Future Work	57			
	References	58			

CHAPTER 1

1. Introduction

Speech Emotion Recognition (SER) is the process of attempting to recognize people's emotions as well as the circumstances around their speech. This is because the truth often reflects the basic feelings of tone and tone of voice. It is the situation that animals such as horses and dogs use for understanding human emotions.

The recognition is difficult as the emotions are subdued and the sound of the annotations is challenging. In this project, we have used librosa libraries, soundfile, and sklearn libraries (among others) to create a model using MLP Classifier. Detection of emotions from audio files is possible due to this. We will upload the data, extract the it's features, and then splitting of database into sets of testing and training. After that, we will launch the MLP Classifier and it's training is done. Finally, the model's accuracy is calculated.

We'll use the RAVDESS dataset for this research; i.e., the Ryerson Audio-Visual Database of Emotional Speech and Song dataset, and it's available for free to download. There are 2880 files in the database, all of which have been graded on emotional, dynamic, and realistic performance. The entire database is 1.09GB from 24 characters, but we have reduced the sample size to all files.

Artificial Intelligence's (AI's) growth has been accelerated from several years now. AI, once topic studied only by engineers and scientists, has now reached the home of the each and every person as an intelligent program. The development of AI has created many technologies that include Human Computing (HCI). Because HCI is the ultimate AI available to millions of people, aiming to enhance and improve HCI approaches is crucial. Touch communication, movement, hand gestures, voice, and facial expressions are some of the available HCI approaches. Intelligent voice-based devices are gaining popularity in a variety of applications among the many methodologies. A computer programmer must thoroughly grasp a person's speech in order to accept exact instructions in a word-based software. Speech Processing is the field of study which comprises of three components:

- Speaker Identification
- Speech Emotion Detection
- Speech Recognition

Detection of Speech emotion (SED) is a challenge to use because of its complexity among various components. In addition, what a computer system(intelligent) requires is the program mimic human behavior. A surprisingly unique feature for people is the ability to turn conversations of speaker and listener based on their emotional state. Speech sensory detection may be constructed as a separation problem which are solved by various algorithms of machine learning. This This project has various methods discussed in detail and tests performed as part of the implementation of the Speech Emotion Detection System.

2. Objective of the Major Project

Machine Learning is a buzz word in the modern era of technology. People these days have a misconception regarding machine learning, which includes learning the algorithms. However, in actual it's not about just algorithms. Algorithms are the beginning step towards Machine Learning. The main motive Machine Learning model is learning patterns that generalize well for unseen data instead of just memorizing the data which was shown during training.

The later part is Optimization, which includes increasing efficiency of your model. Our primary goal is to achieve an effective model for which various iterations and regressive efforts are required and done. Our purpose of using Machine Learning for our model is because of the various advantages it provides, the major advantage being – human like intelligence to a machine. The various stages through which the model development cycle goes, starts from data collection to model building. Our model requires data set from the user, analyzing it and generating an output. For this purpose, the best method would be, none other than, Machine Learning. To measure predictive accuracy many matrices are used in ML and the choice of these matrices depends upon the task along with the reviewing of the matrices for better performance. The choice of accuracy metric is dependent on the Machine Learning task. It's important to review these metrics to decide if our model is performing well or not.

3. Problem Statement

Towards the study of emotional content of speech signals, there has been an increasing attention due to which many proposals related to spoken utterance have come out. The three emotional aspects of design are as defined-

- creation of a classification scheme that is appropriate.
- a database that has been properly prepared.

The proposed system for detecting the emotional state is shown in Figure. This system is composed of two stages: the training phase and the testing phase. In the first stage utterance segmented into its emotion units. Then acoustic features extracted from each emotion unit. The third step is implementing a feature selection method to use only the most discriminative acoustic features. It is assumed that each emotion unit has the same emotion class as the utterance they belong to. The final step is to train the proposed classifier to learnthe relationship between acoustic features extracted from emotion unit and the emotional state of this unit. The second stage is the testing phase; this stage is used to predict the emotional state of a new utterance using the trained SER system.

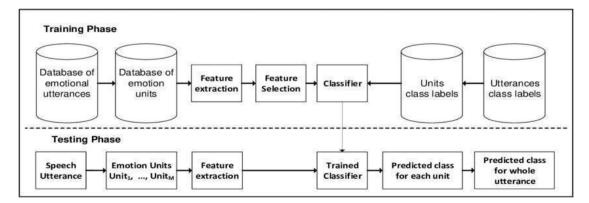


Fig.1 Problem Statement

The special features of the project include:

- A user-friendly website which provides a description of all the 8 emotions to berecognized.
- 2.) Double masking for more accuracy in the project.

3.) A wholesome process for recognition of the emotion at just one click.

CHAPTER 2

LITERATURE SURVEY

M.Ayadi ,et al [1] suggested that Recently, increasing attention has been directed to the study of emotional content of speech signals, therefore, more systems have been proposed to identify the emotional content of spoken speech. This paper is a survey of the emotional separation of speech that discusses three key elements of the formation of the emotional awareness system. The first is to select the appropriate elements to represent the speech. The second issue is the design of the appropriate partition system and the third issue is the proper setting of the heart-toheart speech website to test system performance. Conclusions regarding the performance and limitations of current speech recognition systems are discussed in the final section of this survey.

R.Khalil,et al.[2] describes numerous strategies that can be used in the literature of speech emotion recognition to extract emotions from signals, including many wellestablished speech analysis and classification techniques. Deep Learning approaches have lately been recommended as a replacement for classic SER techniques. Their paper provides an introduction of Deep Learning techniques and covers some current research that uses such approaches to recognise speech-based emotions. The review discusses the databases utilised, the emotions retrieved, contributions to speech emotion identification, and its limitations. Schuller et al.[3] explains continuous hidden Markov models, we demonstrate voice emotion recognition. The spreading of two approaches is compared. In the first technique, Gaussian mixture models are used to classify a global statistical framework of an utterance using derived features of the raw pitch and energy contour of the speech signal. A second technique adds temporal complexity by employing continuous hidden Markov models with low-level instantaneous features instead of global statistics to include many states. The paper explains the design of functional recognition engines and the outcomes obtained in comparison to the stated alternatives.

New et al.[4] States Statistics of basic frequency, energy contour, duration of stillness, and voice quality are prominent characteristics used in speech signal emotion identification. When more than two types of emotion need to be categorised, however, the performance of systems using these features falls substantially. This study proposes a text-independent technique for voice emotion categorization. Short time log frequency power coefficients (LFPC) are used to represent speech signals, and a discrete hidden Markov model (HMM) is used as the classifier in the proposed method.

Huang et al.[5] states Convolutional Neural Networks may infer a hierarchical representation of input data, making categorization easier. We propose employing semi-CNN to learn affect-salient features for Speech Emotion Recognition (SER). There really are two steps of semi-CNN training. Unlabeled samples are used in the first stage to train a contractive convolutional neural network with reconstruction penalization to learn candidate features. In the second stage, the candidate features are then fed into a semi-CNN, which uses a new objective function to encourage feature saliency, orthogonality, and discrimination when training affect-salient, discriminative features.

We have researched the above techniques/approaches to implement our project after analyzing existing techniques/approach in the healthcare and technology domain. On the basis of our research, we have created our own new approach taking references from our research part and successfully implemented our project and later we have compared it with the existing technology working on similar kind of projects. 2. Softwares and Websites

1) Emotient



Fig.2 Website of Emotient

This website can be used for a variety of reasons it can grasp how people feel for a varety Of things such as a certain ad

a certain product

a certain tv show or a movies

This website is also very helpul in healthcare, it is also very efficient for big tech companies

Such as apple to analysis of shopping experience of people buying stuff from apple store.

2) Affectiva

In-Cabin Sensing's leading solution that understands what's going on inside the car. It measures

real-time, cabinet condition, as well as the driver and its occupants, in order to improve road safety and unlock personal experience and comfort of travel. We help businesses understand how their customers and consumers feel when they can or would not say so themselves. By balancing non-critical and impartial responses, businesses can work to improve customer experience and marketing campaigns. Get a complete overview of human behavior in your research with the iMotions Partner solution. Collectively, this field of study integrates seamless biometric sensory and sensory technology into a single area. Affectiva focuses on developing its technology in critical comprehension, automotive, media, audience and customer statistics, community robots. Educational researchers should contact iMotions, which has our technology integrated with their platform.

This website is little different from speech recognition it has analyzed 3,289,274 faces till date.

This website owners provide sdks and apis for mobile devs to understand and document expre

Ssions for later use.

SOLUTIONS		
MEDIA ANALYTICS		
AUTOMOTIVE		
BIOMETRIC RESEARCH	Solutions	
Affectiva Automotive Al	Affectiva Media Analytics	In Lab Biometric Solution
Affectiva Automotive Al	Affectiva Media Analytics	In Lab Biometric Solution
The leading In-Cabin Sensing solution that	We help businesses understand how their	Gain a holistic view of human behavior in your
The leading In-Cabin Sensing solution that understands what is happening inside of a vehicle.	We help businesses understand how their customers and consumers feel when they can't or	Gain a holistic view of human behavior in your research with our partner iMotions' solution.
The leading In-Cabin Sensing solution that understands what is happening inside of a vehicle. It measures in real time, the state of the cabin, and	We help businesses understand how their customers and consumers feel when they can't or won't say so themselves. By measuring unfiltered	Gain a holistic view of human behavior in your research with our partner iMotions' solution. Combined, this research platform seamlessly

Fig.3 Web page of affectiva

Applications:

1. Road safety

Ai understanding whats happening inside a vehicle. Measuring real time state inside the Vehicle to ensure safety and personalized experience.

2. Biometric solutions

Gain a close view of human behavior and implement it in your research.

3 . Media analysis

Helps various companies to understand what they don't personally know about customers By the help of unfiltered reviews they can act upon what is supposed to change or improvised.

3. Speechnotes

Speechnotes

RID ADS, BOOST PRODUCTIVITY & VOICE-TYPE ANYWHERE - CLIC		
	Note_1, 12 May 2022	
ò.	right.	
• 	(3) Press the Enter key on your keyboard to instantly finalize pending results.	
	(4) Dictate on other sites with our extension - see 'Voice Typing' at the top menu.	
Ð	(5) Transcribe audio & video files with our automatic transcription - see 'Transcribe' at the top menu.	
~	Enjoy notes-talking :)	

Fig.4 Speechnote website outlook

this application website lets you to voice type and it lets you establish a habbit where

You can type and dictate at a very good speed simultaneously.it also helps you to edit

Your text notes through speech only which makes it a very efficient app for students.

S	peechnotes
Ν	Nore by Us 🔻
V	oice-Typing
TI	ranscribe
H	low to 🔻
T	ools 🔻

Automatically Transcribe Recordings, YouTubes & More

Automatic Transcription for Audio/Video Files

Audio From Videos Extractor

Wav to Flac Converter

Wav to Mp3 Converter

Fig.5 Feautres in website

it comes with various features and tools for optimal user experience.

And also comes with a user guide on how to use!

3.Voice recognition softwares

1) Dragon professional.

This website provides a platform for professionals to create reports, forms and through speech.

It provides solutions for various fields:

- 1) law enforcement
- 2) heathcare
- 3) financial services
- 4) Telecommunication
- 5) retail
- 6) government
- 7) Insurance
- 8) Social services
- 9) travel and hospitality
- 10) utilities

It iss am virtual assistant that is a massive part of Apple Inc. It uses voice gesture based And it works on natural language based user interface and it does various things like :

recommendations
 answers questions
 performs actions

3) Behavioral signals

AI-Mediated Conversations (AI-MC) is an automated telecommunications solution that uses emotional AI and voice data to match the client and agent most suited to manage a particular phone. These similarities are based on profile data and our advanced algorithms developed from years of research and knowledge in NLP and behavioral signal processing. Whatever the purpose, there is always a catalyst that can allow both parties to achieve the desired result. That influential factor is usually the simplest and most natural process: the interaction or interaction that takes place between people. No matter what the type of business connection (sales call, support, collection), there will always be interactions between real people, where it is rare for the relationship to be the same between two pairs of people.



SOLUTIONS

≡

AI-MEDIATED CONVERSATIONS

AI-MC for SALES

CASE STUDIES

SALES ENABLEMENT

NON-PERFORMING LOANS

UTILITIES REVENUE RECOVERY

FINANCIAL GROUP'S NPLs

CUSTOMER EXPERIENCE

TECHNOLOGY

Fig6.web page of behavioral signals

4) Watson natural language understanding

Watson Natural Language Understanding is a native cloud product that uses indepth reading toextract metadata from text such as organizations, keywords, categories, feelings, emotions, relationships, and syntax. Navigate under the topics mentioned in your data by using textanalysis to extract keywords, concepts, categories and more. Analyze your random data inmore than thirteen languages. Out-of-the-box typing models provide a high level of accuracyin all your content. Use Watson's Natural Language Understanding behind your security phoneor on any cloud. Train Watson to understand the language of your business and extract custom information through Watson Knowledge Studio. Keep your data secure with the assurancethat your data is safe and secure. IBM will not collect or store your data. Through ouradvanced native language processing service (NLP), we provide developers with tools forprocessing and extracting important information from informal data.

6) Emozo

The Emyzo DIY SaaS Research & Feedback Collection uses ethical and emotional comprehension to help you make the right decisions for all digital content. The Emozo forum helps you go beyond the normal customer data analysis and examine the hearts and minds of customers to understand the functionality and impact of all digital content. You can use Emozo to test the effectiveness of ads, apps, streaming media content, and other favorites, on any channel - the web, mobile, social media, TV, etc. The Emozo novel's method of combining unconsciousness (attention and emotion) with verbal (survey) responses helps you to understand the functionality of all digital content very quickly. Emozo uses AI to enable quality and speed resea rch on customer devices. Emozo supports processes to improve duplicate design and provides fully securedata protection for you and your customers.

1. Objective of Major Project:

The goal of this project is to give entire access to hands free control world, a certain boon To disabled humans and for people who can't handle and use technology as well as the young generation does. Even the earliest researches on the topic were that of medical decitation software. It can be a certain help for students who are visually impaired and requireConstant assistance as they may find working on laptops and computers impossible such Technology can provide them an ease and comfort to move towards an easy lifestyle.

3. Use Case Diagram of the Major Project

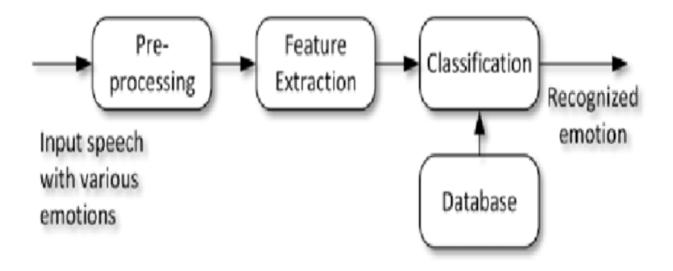


Fig 7. Use case Diagram

CHAPTER 3

System Development

3. Implementation of the Major Project

3.1 Technical Requirements (Software)

1)Jupyter Notebook

Jupyter notebooks basically provide an interactive computer space for developing Python applications for data science. They were formerly known as ipthon testbo Oks. The following are some of the features of jupyter notebook that makes itt on e of the best part of python ML ecosystem:

 Jupyter notebooks can show the process of step-by-step analysis by editing Things like code, output, text, images and everything. In a step-by-step manner.
 Helps a data scientist write a thought process while developing an analysis Process.

3.One can also capture the result as part of a brochure.

4. With the help of jupyter notebook, we can share our work with our peers as Well.

20

2)Anaconda

Anaconda distribution contains conda and anaconda navigator, as well as python and Hundreds of science packages. When you install anaconda,, you also get all these. Conda works on the interface of your command line like anaconda prompt for wind Ows and terminals on mac0s and linux. Navigator is a desktop user image that lets you Launch apps and easily manages code packages, locations and channles without having To use command line commands.

It is used in several branches such as data science, machine learning, deep learning, etc. It holds more than 200 libraries

Visual code studio Google chrome Css(bootstrap) Css(external css) Javascript python

3.2 Dataset Used in the Major Project

We used the RAVDESS dataset for this machine learning project; RAVDESS stands for Ryerson Audio-Visual Database of Emotional Speech and Song, and it's available for free download. This database contains 7356 files that have been evaluated 247 times out of 10 in terms of emotional, dynamic and realistic performance. The entire database is 24.8GB from 24 characters. In our project we have used a dataset consisting of 2800 files.

1.)

At first the loading of dataset is performed using the pandas library which allows to load

ll the 2800 files into our program, so that it can be used further for evaluation.

2.)

After that those datasets are converted from audio files to text files using the speechemotion API.

3.)

Then masking task is performed so that the unwanted noise which comes with the dataset is removed in order to perform perfect result. It is also known as the cleaning process of the project.

4)

After the masking task comes the formation of graphs or we can say the spectrogramsusing the numpy library and the matplotlib.The matplotlib is the plotting library which is used to plot graphs in python and itsmathematical extensions comes under numpy.**.rolling** function is used for signal processing.The graph is plotted between the sound amplitude and the time where time in seconds

(s) which is further used for evaluation.

Here various graphs are plotted as there are 2800 files, we have shown some of them in the screenshots at the further.

5)

After this, depth visualization of the audio files is performed which refertothefeature extraction process, where various graphs are again plotted so among the different features of the dataset which are extracted from the previously implemented graphs. Then the dataset is again loaded and plots are visualized by calling the plotting function.

- 🔬 03-01-01-01-01-01-...
- 🔬 03-01-01-01-01-02-...
- 🔬 03-01-01-01-02-01-...
- 🔊 03-01-01-01-02-02-...
- 🔬 03-01-02-01-01-01-...
- 23-01-02-01-01-02-...
- 3-01-02-01-02-01-...
- 3-01-02-01-02-02-...
- 03-01-02-02-01-01-...
- 3. 03-01-02-02-01-02-...
 03-01-02-02-02-01-...
- 03-01-02-02-02-02-...
- 03-01-03-01-01-01-...
- 🔬 03-01-03-01-02-01-...
- 03-01-03-01-02-02-...
- 🔬 03-01-03-02-01-02-...

Fig.8 Dataset used

3.3 Approach of the Project Problem

1.Computational analysis

The whims of human language have made development difficult. It is considered one of the most complex areas of computer science, such as linguistics, mathematics and statistics. The speech recognition function consists of several components such as speech input, feature extraction, feature vector, decoder, and word output. The decoder uses an acoustic model, a pronunciation dictionary, and a language model to determine the appropriate output. Speech recognition technology is evaluated based on its accuracy rate. H. Word error rate (WER), and speed rating.

There are several factors that can affect the word error rate. B. Pronunciation, accents, pitch, volume, and background noise. Achieving human equivalence (the same error rate that two people speak) has long been a goal of speech recognition systems.

Various algorithms and computational techniques are used to convert speech to text and improve transcription accuracy. Below is a brief description of some of the most commonly used methods:

Natural language processing:

NLP is not necessarily a specific algorithm used for speech recognition, but a branch of artificial intelligence that focuses on the interaction between humans and machines through language through speech and text. Many mobile devices include voice recognition in their systems to perform voice searches. Siri - or provides additional options for texting.

Applications of natural language processing:

- a) Sentiment Analysis
- b) Text Classification
- c) Chatbots & Virtual Assistants
- d) Text Extraction
- e) Machine Translation
- f) Text Summarization
- g) Market Intelligence
- h) Auto-Correct
- i) Intent Classification
- j) Urgency Detection

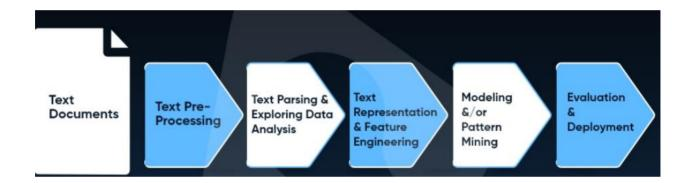


Fig 9. How natural language processing works

Hidden markov models :

The hidden Markov model is based on the Markov chain model, which assumes that the probability of a given state depends on the current state rather than the previous one. The Markov chain model is useful for observable events, such as text input, but the hidden Markov model allows you to include hidden events, such as part-of-speech tags, into the probabilistic model. They are used as sequence models in speech recognition to assign labels to each unit. Words, syllables, sentences, etc. in order. These labels allow you to determine the most appropriate label order by generating a match for the given input.

N-gram:

This is the simplest type of language model (LM) that assigns probabilities to sentences or phrases. An Ngram is a sequence of Nwords. For example, "Order Pizza" is trigrams or 3 grams, and "Order Pizza" is 4 grams. Improve recognition and accuracy by using the grammar and probability of specific word sequences.

Neural networks:

Primarily leveraged for deep learning algorithms, neural networks process training data by mimicking the interconnectivity of the human brain through layers of nodes. Each node is made up of inputs, weights, a bias (or threshold) and an output. If that output value exceeds a given threshold, it "fires" or activates the node, passing data to the next layer in the network. Neural networks learn this mapping function through supervised learning, adjusting based on the loss function through the process of gradient descent. While neural networks tend to be more accurate and can accept more data, this comes at a performance efficiency cost as they tend to be slower to train compared to traditional language models.

Application neural network:

- a) Artificial Neural Network (ANN)
- b) Facial Recognition.
- c) Stock Market Prediction.
- d) Social Media.
- e) Aerospace.
- f) Defence.
- g) Healthcare.
- h) Signature Verification and Handwriting Analysis.

2. Used cases for SER(speech emotion recognition)

A wide number of industries are utilizing different applications of speech technology today, helping businesses and consumers save time and even lives. Some examples include:

1)Automotive:

Speech recognizers improves driver safety by enabling voiceactivated navigation systems and search capabilities in car radios.

2)Technology:

Virtual assistants are increasingly becoming integrated within our daily lives, particularly on our mobile devices. We use voice commands to access them through our smartphones, such as through Google Assistant or Apple's Siri, for tasks, such as voice search, or through our speakers, via Amazon's Alexa or Microsoft's Cortana, to play music. They'll only continue to integrate into the everyday products that we use, fueling the "Internet of Things" movement.

3)Healthcare:

Doctors and nurses leverage dictation applications to capture and log patient diagnoses and treatment notes.

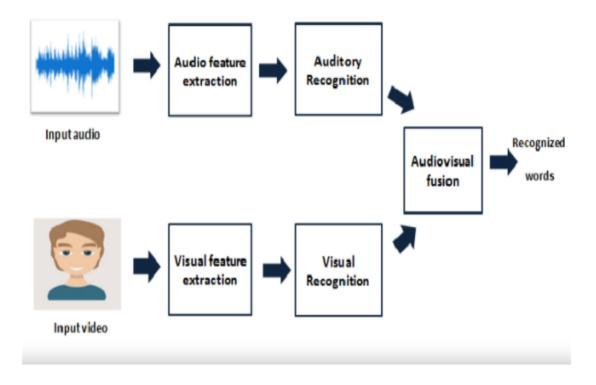


Fig.10 Model for speech recognition system

2. User interface



Fig.11 Webpage of the project

6 Fearful

3. Various stages of the project

Step 1

Importing the required libraries to read and run the input we provide.

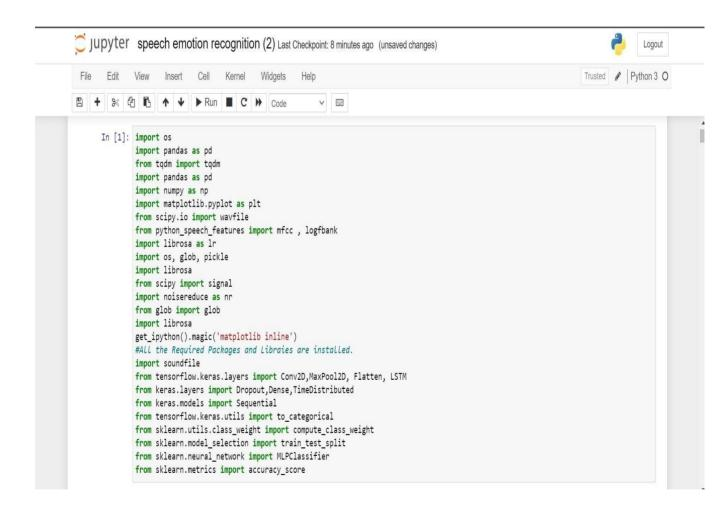


Fig.12 Importing libraries

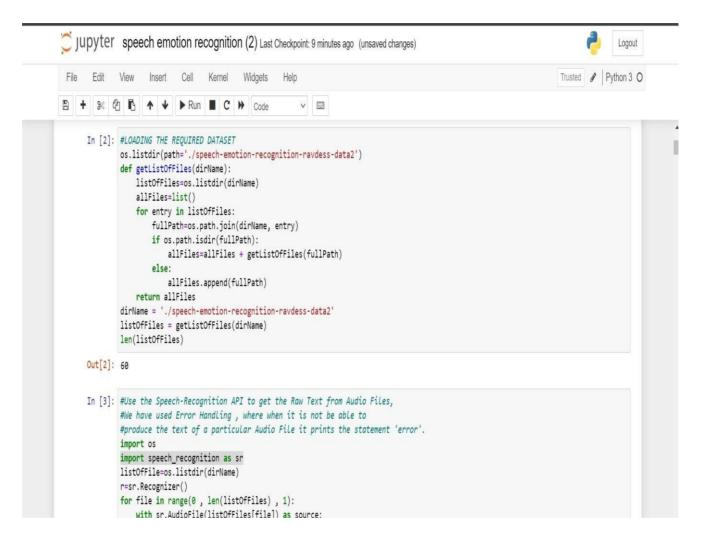


Fig.13 Loading of RAVEDESS dataset

In order to utilize our dataset and work on our project we convert audio files into text file.

File Edit View Insert Cell Kernel Widgets Help	Trusted 🖋 Python 3 O
B + ೫ 42 B ↑ ↓ ▶ Run ■ C ≫ Code ~ 🖂	
<pre>import os import speech_recognition as sn listOfFile=os.listdir(dirName) r=sr.Recognizer() for file in range(0, len(listOfFiles), 1): with sr.AudioFile(listOfFiles[file]) as source: audio = r.listen(source) try: text = r.recognize_google(audio) print(text) except: print('error')</pre>	
<pre>talking by the door kids talking by the door dogs sitting by the door talk to Siri why the door error talking by the door by the door dogs sitting by the door kids are talking by the door sitting by the door sitting by the door kids talking by the door talking by the door talking by the door</pre>	

Fig.13 conversion of audio files into text files

We process our data by removing all the unwanted data in our dataset.

File Edit	View Insert Cell Kernel Widgets Help		Notebook saved Trusted 🖋 Python 3 C
🖹 🕇 % d	A I A ↓ PRun ■ C ≫ Code	v	
In [6]:	<pre>def envelope(y , rate, threshold): mask=[] y=pd.Series(y).apply(np.abs) y_mean = y.rolling(window=int(rate/10) , for mean in y_mean: if mean>threshold: mask.append(True) else: mask.append(True) else: mask.append(False) return mask import librosa as lr import numpy as np import matplotlib.pyplot as plt import os</pre>		
	<pre>#Plotting the Basic Graphs for understanding listOfFiles = getListOfFiles(dirName) for file in range(0 , len(listOfFiles) , 1): audio , sfreq = lr.load(listOfFiles[file] time = np.arange(0 , len(audio)) / sfreq fig ,ax = plt.subplots() ax.plot(time , audio) ax.set(xlabel = 'Time (s)' , ylabel = 'So plt.show() for file in range(0 , len(listOfFiles) , 1):</pre>))	

Fig.14 Masking(removal of unwanted data)

Analyzing the dataset through graphs.

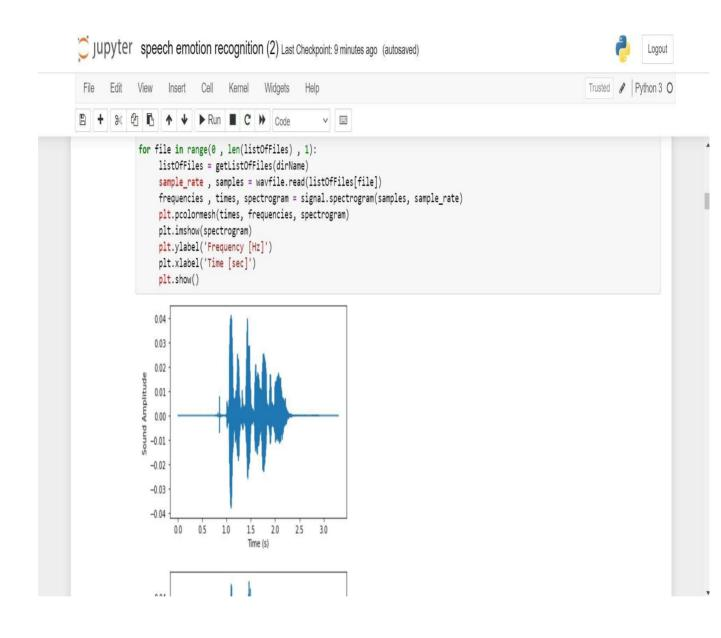


Fig.15 Sound amplitude vs time graph

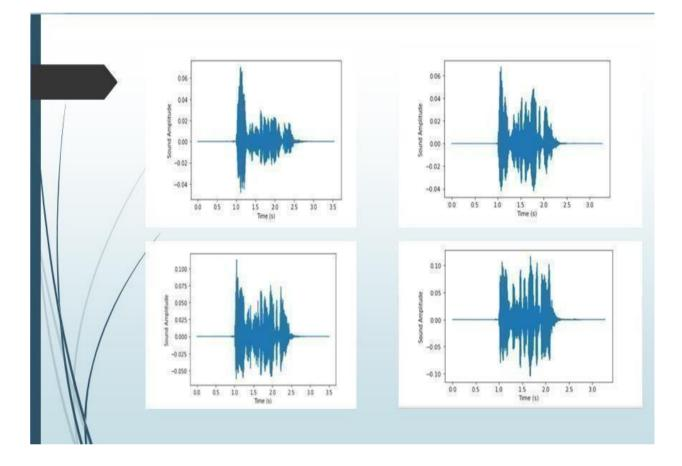


Fig.16 Sound amplitude vs time graph

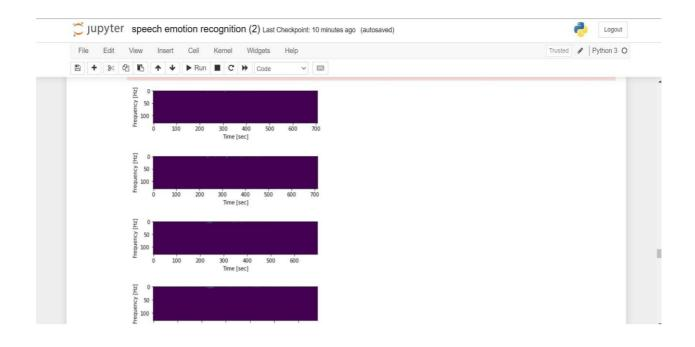


Fig.17 Frequency vs Time graph

After pre-processing and filtering the audio files we again mask them and store them for further use.

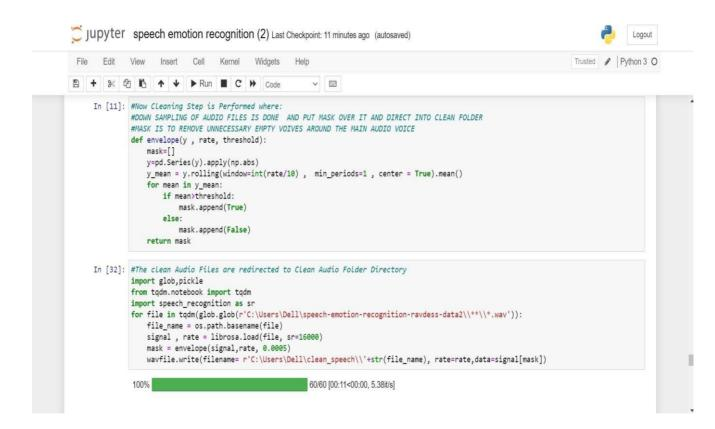


Fig.18 Second masking and storing clean files

Labeling the emotions

	eech emotion recognition (2) Last Checkpoint: 11 minutes ago (autosaved)	
File Edit View	Insert Cell Kernel Widgets Help	Trusted 🖋 Python 3 O
B + % @ B	h \bigstar \blacktriangleright Run \blacksquare C \blacktriangleright Code \checkmark	
,	<pre>if mel: mel=np.mean(librosa.feature.melspectrogram(X, sr=sample_rate).T,axis=0) result=np.hstack((result, mel)) return result</pre>	
emoti '01 '02 '04 '04 '04 '04 '04 '04 '04 '04 '04 '04	<pre>btions in the RAVDESS dataset to be classified Audio Files based on . cions={ D1':'neutral', D2':'calm', D3':'happy', D4':'sad', D5':'angry', D6':'fearful', D7':'disgust', D8':'surprised' esse are the emotions User wants to observe more : erved_emotions=['calm', 'happy', 'fearful', 'disgust']</pre>	
from impor impor def] >	<pre>ad the data and extract features for each sound file n glob import glob ort os ort glob load_data(test_size=0.33): x,y=[],[] answer = 0</pre>	

Importing the clean dataset that was stored earlier.

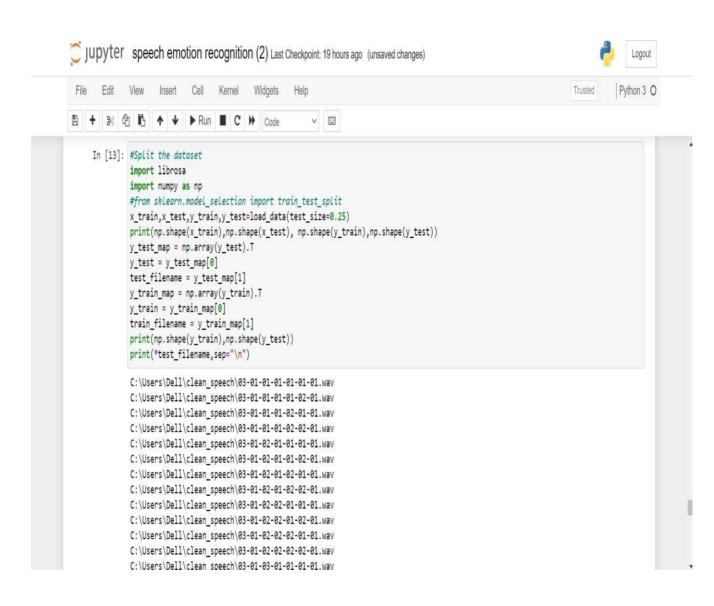


Fig.20 Importing the cleaned dataset

File Edi	it View	Insert	Cell	Kernel	Widgets H	Help		Trusted Python 3 (
8 + 8	< 4 0	• •	▶ Run	CH	Code	~		
	<pre>impo #fro x_to prin y_to y_to test</pre>	rain,x_tes nt(np.shap est_map = est = y_te t_filename	as np .model_s t,y_trai e(x_trai np.array st_map[0 = y_tes	.n,y_test=1 .n),np.shap v(y_test).T 0]		est_size		
	y_tı tra: prim	rain = y_t in_filenam nt(np.shap nt(*test_f	rain_map e = y_tr e(y_trai ilename,	o[0] rain_map[1] .n),np.shap sep="\n")	e(y_test))			
	y_tı tra: prin prin C:\\ C:\\	rain = y_t in_filenam nt(np.shap nt(*test_f Jsers\Dell Jsers\Dell	rain_map we = y_tr e(y_trai ilename, \clean_s \clean_s	<pre>[0] rain_map[1] n),np.shap sep="\n") speech\03-0 speech\03-0</pre>		02-01.	wav	
	y_tr tra: prin prin C:\/ C:\/ C:\/ C:\/	rain = y_t in_filenam nt(np.shap nt(*test_f Jsers\Dell Jsers\Dell Jsers\Dell Jsers\Dell	rain_map we = y_tr e(y_trai ilename, \clean_s \clean_s \clean_s \clean_s	<pre>>[0] vain_map[1] .n),np.shap sep="\n") speech\03-0 speech\03-0 speech\03-0 speech\03-0</pre>	01-01-01-01- 01-01-01-01- 01-01-01-01-01- 01-01-01-02- 01-01-01-02-	02-01.0 01-01.0 02-01.0	wav wav wav	
	y_tr tra: prin prin C:\\ C:\\ C:\\ C:\\ C:\\	rain = y_t in_filenam nt(np.shap nt(*test_f Jsers\Dell Jsers\Dell Jsers\Dell Jsers\Dell Jsers\Dell	rain_map e = y_tr e(y_trai ilename, \clean_s \clean_s \clean_s \clean_s \clean_s	<pre>[0] ain_map[1] .n),np.shap sep="\n") speech\03-0 speech\03-0 speech\03-0 speech\03-0 speech\03-0</pre>	01-01-01-01- 01-01-01-01- 01-01-01-01-01- 01-01-01-02-	02-01.0 01-01.0 02-01.0	wav wav wav	
	y_tr tra: prin prin C:\\ C:\\ C:\\ C:\\ C:\\ C:\\	rain = y_t in_filenam nt(np.shap nt(*test_f Jsers\Dell Jsers\Dell Jsers\Dell Jsers\Dell Jsers\Dell Jsers\Dell	rain_map e = y_tr e(y_trai ilename, \clean_s \clean_s \clean_s \clean_s \clean_s \clean_s	<pre>[0] ain_map[1] .n),np.shap sep="\n") speech\03-0 speech\03-0 speech\03-0 speech\03-0 speech\03-0</pre>	e(y_test)) 91-01-01-01- 91-01-01-01- 91-01-01-02- 91-01-01-02- 91-02-01-01-	02-01.0 01-01.0 02-01.0 01-01.0	wav wav wav wav	
	y_tr tra: prin prin C:\/ C:\/ C:\/ C:\/ C:\/ C:\/ C:\/ C:\/	rain = y_t in_filenam nt(np.shap nt(*test_f Jsers\Dell Jsers\Dell Jsers\Dell Jsers\Dell Jsers\Dell Jsers\Dell Jsers\Dell	rain_map e = y_tr e(y_trai ilename, \clean_s \clean_s \clean_s \clean_s \clean_s \clean_s \clean_s \clean_s	<pre>[0] main_map[1] main_map[1] speech\03-0 speech\03-0 speech\03-0 speech\03-0 speech\03-0 speech\03-0 speech\03-0 speech\03-0</pre>	e(y_test)) 1-01-01-01-01- 01-01-01-01-01-01-01-01-02-01-01-02-01-01-02-01-01-01-02-01-01-01-02-00-00-00-00-00-00-00-00-00-00-00-00-	02-01.0 01-01.0 02-01.0 01-01.0 02-01.0 01-01.0 01-01.0	wav wav wav wav wav wav	
	y_tr tra: prin prin C:\/ C:\/ C:\/ C:\/ C:\/ C:\/ C:\/ C:\/	rain = y_t in_filenam nt(np.shap nt(*test_f Jsers\Dell Jsers\Dell Jsers\Dell Jsers\Dell Jsers\Dell Jsers\Dell Jsers\Dell Jsers\Dell	rain_map e = y_tr e(y_trai ilename, \clean_s \clean_s \clean_s \clean_s \clean_s \clean_s \clean_s \clean_s	<pre>[0] vain_map[1] .n),np.shap sep="\n") speech\03-0 speech\03-0 speech\03-0 speech\03-0 speech\03-0 speech\03-0 speech\03-0 speech\03-0 speech\03-0</pre>	<pre>ve(y_test)) v1-01-01-01- v1-01-01-01-01- v1-01-01-02- v1-01-02-01-02- v1-02-01-01- v1-02-01-01- v1-02-01-02-</pre>	02-01.1 01-01.1 02-01.1 01-01.1 02-01.1 02-01.1 02-01.1 02-01.1	wav wav wav wav wav wav wav	

File Edit View Insert Cell Kernel Widgets Help	Trusted 🥒 Python 3 C
B + % (2) Ⅰ ↑ ↓ ▶ Run ■ C ▶ Code ∨ □	
1.596136580-02, 5.360112990-03, 4.608028100-03, 6.6//215920-03,	
4.93324874e-03, 1.50999078e-03, 1.93167629e-03, 6.20573200e-03,	
6.22840738e-03, 1.43875030e-03, 9.32433060e-04, 2.85312533e-03,	
2.18836265e-03, 7.16037350e-04, 3.84838670e-04, 1.82270771e-04,	
3.30938026e-04, 3.25325469e-04, 3.81766091e-04, 3.19853803e-04,	
5.49755408e-04, 1.11990899e-03, 7.76586472e-04, 2.64062779e-04,	
3.69833782e-04, 6.84766448e-04, 1.70959951e-03, 1.41261634e-03,	
1.05131371e-03, 4.09987115e-04, 3.40635801e-04, 3.37176316e-04,	
1.88016653e-04, 4.88118647e-04, 4.94842883e-04, 2.52140249e-04,	
2.30953228e-04, 4.76500776e-04, 2.69315875e-04, 1.38011208e-04,	
3.29349772e-04, 3.40558501e-04, 2.07476973e-04, 4.34616377e-04,	
3.94432136e-04, 4.27199237e-04, 6.81057863e-05, 5.38290071e-04,	
2.54735263e-04, 7.31026084e-05, 8.32945443e-05, 4.45375517e-05,	
1.25273989e-04, 9.84228463e-05, 1.00036530e-04, 1.19337907e-04,	
1.90536666e-04, 2.77145795e-04, 2.94142548e-04, 3.87070235e-04,	
1.25818522e-04, 8.18873450e-05, 6.61298473e-05, 6.13258162e-05,	
7.30932079e-05, 5.02237199e-05, 1.68125043e-05, 2.91775705e-05,	
3.51887393e-05, 3.19025094e-05, 3.76116986e-05, 5.08194098e-05,	
8.06707030e-05, 1.26791434e-04, 8.80085354e-05, 5.18925226e-05,	
1.83298507e-05, 1.04611436e-05, 5.44067416e-06, 5.88104285e-06,	
5.19153855e-06, 1.27354106e-05, 1.81312316e-05, 3.46720299e-05,	
5.21726797e-05, 7.76155794e-05, 7.68624741e-05, 7.03189071e-05,	
4.20386787e-05, 2.25065960e-05, 4.36531918e-05, 1.94607383e-05,	
3.62338396e-05, 3.67195062e-05, 3.58285179e-05, 1.61553962e-05,	
1.89819657e-05, 2.17770303e-05, 1.11950494e-05, 6.27339841e-06,	
5.26104213e-06, 6.22397283e-06, 6.56202064e-06, 6.95130802e-06,	
7.77619971e-06, 3.93839491e-06, 1.13687418e-06, 5.87192694e-08]))	

Fig.21,22 total extracted features from the clean dataset

Training the model with the help of multi-layer perception classifier(MLP classifier).

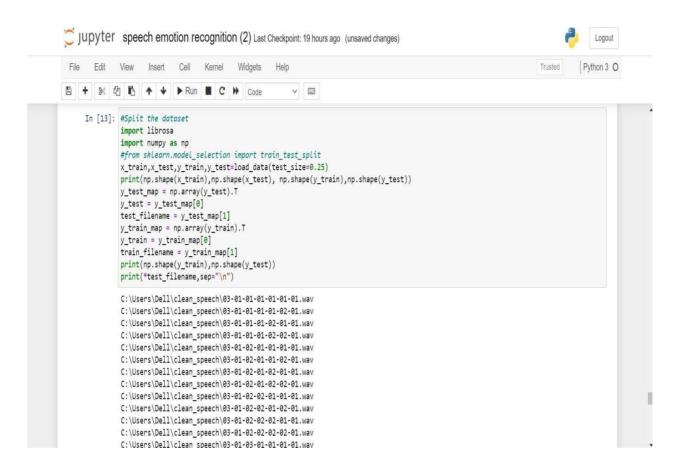


Fig.23 Initializing MLP classifier

Predicting the accuracy of trained model on dataset. Then we store the obtained result into the csv file.

In [30]: #predicting : y_pred=Emotion_Voice_Detection_Model.predict(x_test) y_pred Out[30]: array(['calm', 'fearful', 'happy', 'happy', 'calm', 'calm', 'calm', 'calm'], dtype='<U7') In [31]: # DataFlair - Print the accuracy accuracy = accuracy_score(y_true=y_test, y_pred=y_pred) print("Accuracy: {:.2f}%".format(accuracy * 100))

Accuracy: 87.50%

Fig.24 predicting the accuracy

```
In [24]: #Store the Prediction probabilities into CSV file
        import numpy as np
        import pandas as pd
        y_pred1 = pd.DataFrame(y_pred, columns=['predictions'])
        y_pred1['file_names'] = test_filename
        print(y_pred1)
        y_pred1.to_csv('predictionfinal.csv')
          predictions
                                   file_names
               calm 03-01-02-02-01-01-01.wav
        0
            fearful 03-01-06-01-02-02-01.wav
        1
               happy 03-01-03-01-01-02-01.wav
        2
        3
               happy 03-01-03-02-01-02-01.wav
        4
              happy 03-01-03-01-02-02-01.wav
              calm 03-01-02-02-01-02-01.wav
        5
        6
              calm 03-01-02-02-02-02-01.wav
        7
               calm 03-01-02-01-02-02-01.wav
```

Fig.25 Storing predictions into a csv file

4. working on a real-time audio input

Step 1

Recording the real-time audio of the user.

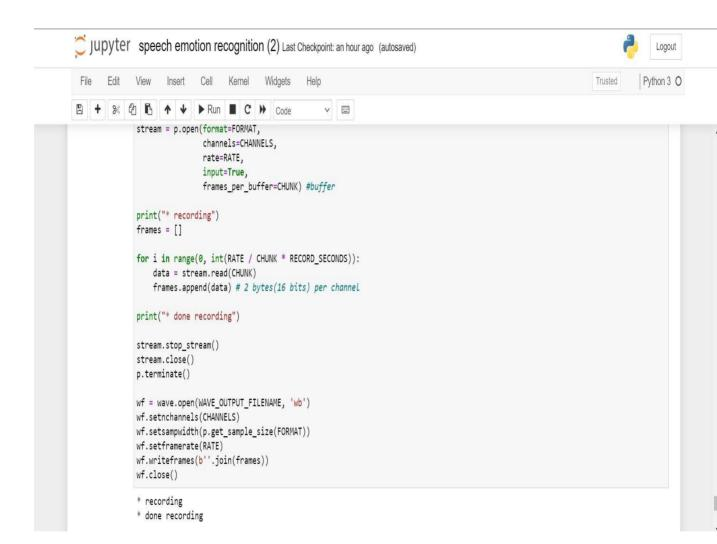


Fig.26 Recording the audio of the user

Plotting graphs to analyze the input that user provided.

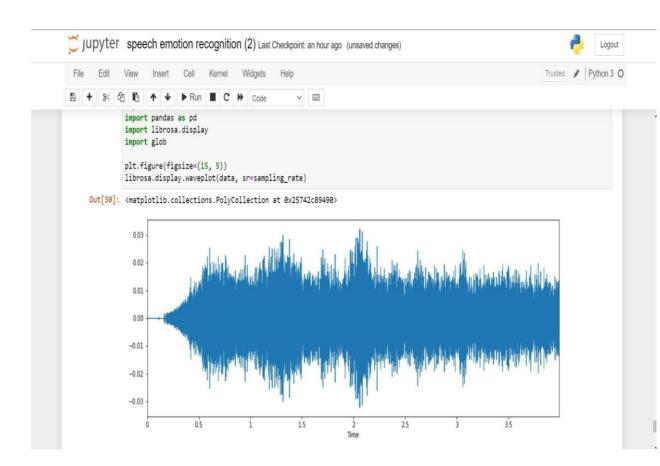


Fig.27 Plotting graph of recorded audio

Predicting the emotions of the audio provided.

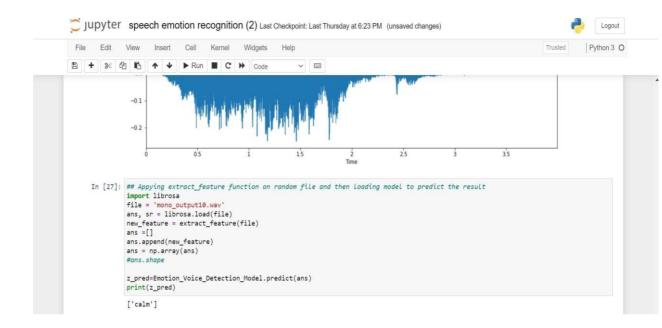


Fig.28 graph predicting the emotions

ALGORITHM

- Load the input audios from the available database.
- pre-processing the dataset to remove unwanted data.
- Plotting graphs to analyze data.
- Training model with the help of MLP classifier.
- Predicting accuracy.
- Storing the predicted data in csv files.

CHAPTER 4

1. Poject Outcome:

- Project Report: Completed
- Research Paper: N/A
- Website: completed
- Patent: N/A

2. Importance

The key of expressing our feelings and emotions is communication. People use their body parts as well as their voice to communicate effectively. To portray one's feelings, gestures, body language, tone, and kindness are all employed simultaneously. Although, the oral form varies from one language to another, the non-verbal form of communication is the most common expression of common sense. Therefore, the technologies which are advanced are being developed to produce a natural environmental experience and includes speech understanding of emotional context. Advances in the realm of sensory processing have a positive impact on many applications. Performing the process of finding emotions include psychology, psychiatry, and neuroscience also benefits some research areas. These are the cognitive sciences departments depending on human interaction, in which the subject of learning is introduced by situations and questions, and based on the responses and answers, several are done.

2. Emotion difference between genders

A small but significant gender difference in emotional expression has been reported in adults, with women exhibiting greater emotional expression, especially positive emotions and including negative emotions such as sadness.Speech recognition is majorly based of different genders, of different age and races.This has a massive impact on peoples lives. These bias exist because of how we have

Structed our data, and our data analysis systems as likely to how

cameras are program

Med to capture white skin tone, and even audio analysis strgulles with heavy voices

Causing problem with white male data.Potential relapses occur as few people are separated from presentations and are reluctant to communicate. Thus, replacement of traditional methods with computer- based acquisition program may benefit research. Similarly, the effective use of speech- based sensory processing is extensive. Assisted household items and helpers(Examples: Google Home and Amazon Alexa) are available in today's era. Additionally, call centers supported by customer care often have automatic voice control, which may irritate the majority of their dissatisfied consumers. Rerouting these calls to a personal employee improves their customer service. Various programs include eLearning, online tutorial, survey, personal assistant (Example: Samsung S Voice and Apple Siri) etc. Themost recent application can be found in automatic or self-driving cars. They rely heavily on speech-activated controls. Unforeseen circumstances, such as nervousness, can induce a passenger to speak in hushed tones. Understanding the emotional content conveyed is crucial in these situations.Despite significant breakthroughs in artificial intelligence, it is extremely difficult to connect smoothly with robots in today's world, in part because machines they have zeroknowledge of feelings.

Speech-emotion recognition (SER), which seeks to extract emotions from voice signals, has recently been attracting increasing attention. This is a very complex task that elicits active emotional features as an open question. A feed-forward neural network, i.e., the Deep Neural Network (DNN) with more than one layer hidden between its inputs and outputs. It is able to learn a representation from of high-level non-flammable factors and effectively classify data. With adequate information of training and its various strategies, Deep Neural Networks perform well in various machine learning tasks (e.g., speech recognition). Feature analyzation in sensory perception is much less studied than in speech recognition. Many previous studies have identified aspects of emotional planning. In this study, DNN assumes the inclusion of common acoustic features in the speech part and generates a standardized level-level distribution, in which features of speech-level are built and used to examine the level of speech quality. Since phase-level results already provide a lot of emotional detail and the classification of speech level does not involve much training, it is not necessary to use Deep Neural Networks for speech level separation. Instead, we use a neural network which is newly developed, called an advanced learning machine (ELM), to make emotional separation of speech level

CHAPTER 5

CONCLUSION AND FUTURE SCOPE

Parameterization of audio-data for the purpose of emotion recognition. Various audio data were collected from several videos of human expressions gathered and turned into dataset. After this, conversion of data from audio to text files was done, various graphs were plotted between time and amplitude.

After this, in-depth graphs were plotted for this which leads towards the feature extraction. After this, another masking is performed for more accuracy.

FUTURE SCOPE:

Inhere is a distinction between how individuals perceive emotions and how the feeling is based on an individual's tone, according to research. We employed an emotion recognition analysis system to simplify the process. Because accidental acts, which may or may not be paralinguistic, reflect one's state of mind, emotions are a good indicator of one's mental state. Thus, a person's emotions are identified through behavioral features such as voice, handwriting, facial expressions, brain signals (EEG), and heart signals (ECG), among others. Behavioral features are also known as soft biometrics because they are able to recognize emotions. Physical attributes, behavioral traits, and human adhered characteristics are all examples of soft biometrics. Physical attributes include height, weight, skin color, and eye color; behavioral traits include voice, movement, and keystroke; and clothing and accessories are human attached characteristics. To recognize emotions, soft biometrics aid semantic interpretation of a person's thoughts, feelings, behaviors, and looks. In addition to emotion awareness, valence, polarity, and arousal all play important roles in determining one's mental state.

Speech Emotion recognition has applications in a variety of fields, including human-computer interaction, biometric security, and so on. As a result, it sheds light on artificial intelligence, or machine intelligence, which simulates the human brain using a variety of supervised and unsupervised machine-learning methods. Affective computing, often known as artificial emotional intelligence, is the study of human emotions, their interpretation, processing, and adaption by machines.

5.1 Applications of the Major Project

• This project can be widely used in the field of healthcare.

• This project can also be widely used by any person who is having any difficulty with using technology

- Can be used in entertainment
- Can be used in high tech automobiles and smart phones
- It can be implemented in the field of education.

5.2 Future Work

• Note that although in our Project we have got a prediction accuracy, we are still researching on deep learning and neural network methods corresponding to this project as they can work better and more efficiently if the data set in hand was more complex and bigger.

• First, we are thinking of increasing the size of the current data set by a huge amount by gathering dataoff the internet or by putting some random manual data into it, then we will try to implement it for user input for massive amount of users in future.

• To build a working website with active user as well as handling ends.

References

- [1] El.Ayadi, MS.Kamel, and F.Karray, "Survey on speech emotion recognition: Features, classification schemes, and databases." *Pattern recognition* 44.3 (2011): 572-587.
- [2] R.Khalil, E.Jones, MI.Babar, et al. "Speech emotion recognition using deep learning techniques: A review." *IEEE Access* 7 (2019): 117327-117345.
- [3] Schuller, Björn, G.Rigoll, and Manfred Lang. "Hidden Markov model-based speech emotion recognition." 2003 IEEE International Conference on Acoustics, Speech, and Signal Processing, 2003. Proceedings.(ICASSP'03).. Vol. 2. leee, 2003.
- [4] Nwe, T.Lay, S.Wei Foo, and L. C. De Silva. "Speech emotion recognition using hidden Markov models." *Speech communication* 41.4 (2003): 603-623.
- [5] Huang, Zhengwei, et al. "Speech emotion recognition using CNN." *Proceedings of the 22nd ACM international conference on Multimedia*. 2014.
- [6] Y. Dong, and L. Deng." Automatic speech recognition". Vol. 1. Berlin: Springer, 2016.
- [7] H. Morris, and K. Stevens. "Speech recognition: A model and a program for research." *IRE transactions on information theory* 8.2 (1962): 155-159.
- [8] Rabiner, Lawrence, and Bh. Juang. *Fundamentals of speech recognition*. Prentice-Hall, Inc., 1993.
- [9] Nassif, A. Bou, et al. "Speech recognition using deep neural networks: A systematic review." *IEEE access* 7 (2019): 19143-19165.
- [10] Graves, Alex, A.R. Mohamed, and G.Hinton. "Speech recognition with deep recurrent neural networks." *2013 IEEE international conference on acoustics, speech and signal processing.* Ieee, 2013.
- [11] Han, Wei, et al. "Contextnet: Improving convolutional neural networks for automatic speech recognition with global context." *arXiv preprint arXiv:2005.03191* (2020).